Three mosses new to South India

A.K. Asthana^{1*}, Geeta Asthana², Priyanshu Srivastava¹ and IchhaOmar¹

¹Bryology Laboratory, CSIR-National Botanical Research Institute, Lucknow - 226001 ²Department of Botany, University of Lucknow, Lucknow - 226007 *Corresponding author's e-mail: drakasthana@rediffmail.com

> Manuscript received: 16 May 2017 Accepted for publication: 26 September 2017

ABSTRACT

An exploration carried out to study the bryophytes of Eastern Ghats of Tamil Nadu and Andhra Pradesh has revealed the occurrence of 3 mosses viz., *Platygyriella aurea* (Schwägr.)W. R. Buck (Hypnaceae), *Brachymenium sikkimense* Renauld & Cardot (Bryaceae) and *Dicranodontium didymodon* (Griff.) Paris (Dicranaceae) which are new additions to the moss flora of South India. A morpho-taxonomic account, illustrations of these taxa and distributional map are provided.

Key-words: Andhra Pradesh, *Brachymenium sikkimense*, Bryophyta, *Dicranodontium didymodon*, Eastern Ghats, *Platygyriella aurea*, Tamil Nadu

INTRODUCTION

Eastern Ghats are discontinuous hill ranges which run along India's eastern coast, located between 11°30' and 22°00'N Latitude and 76°50' and 86°30'E Longitude in a northeast to southwest trending belt. Climatic conditions and altitude of this region favours the growth of bryophytes in pockets. Various workers from time to time have contributed to the Indian and south Indian bryoflora (Gangulee 1969-1972, 1974-1978, 1978-1980, Chopra 1975, Dabhade 1998, Lal 2005, Nair et al. 2005, 2008, 2009, 2011, Kumar & Krishnamurthy 2007, Aziz & Vohra 2008, Subramanian 2008, Daniels 2010, Dandotiya et al. 2011, Sahaya et al. 2013a, 2013b, Frahm et al. 2013, Uwe 2013, Alam et al. 2013, Daniels & Daniel 2013, Rani et al. 2014, Mishra et al. 2016, Sahu & Asthana 2016). However, these workers have provided the account of mosses mostly from the western ghats and neighbouring areas.

During the study of bryophytes of the Eastern Ghats of Tamil Nadu and Andhra Pradesh, three interesting mosses belonging to the genera: *Platygyriella*,

Brachymenium and Dicranodontium have been collected and identified as Platygyriella aurea (Schwägr.) W.R. Buck (Hypnaceae), Brachymenium sikkimense Renauld & Cardot (Bryaceae) and Dicranodontium didymodon (Griff.) Paris (Dicranaceae). A perusal of literature reveals that all the three mosses are new additions to the moss flora of South India showing their extended distribution in Indian subcontinent.

The genus *Platygyriella* Cardot was earlier represented by 3 species from India (Chopra 1975) as *Bryosedgwickia* Cardot & Dixon. Buck (1984) synonymized the genus *Bryosedgwickia* under *Platygyriella*. Gangulee (1978-1980) described only one species *Platygyriella aurea* (Schwägr.) Buck as *Bryosedgwickia aurea* (Schwägr.) M. Fleisch.from eastern India. Later, Lal (2005) without following Buck's synonymy, documented 4 species of *Bryosedgwickia* from India viz., *B. aurea* (Schwägr.) M. Fleisch. from eastern Himalaya, western Himalaya and Nepal, the endemic *B. kirtikarii* Card. et Dix. from South India, *B. polyantha* (Hedw.) B.S.G. from

western Himalaya and *B. densa* (Hook.) Biz. & P. Vard.from South India. *Platygyriella aurea* was earlier reported from eastern Himalaya (Darjeeling, Sikkim, Khasi Hills), western Himalaya (Dharamshala, Ranikhet), Central India (Amarkantak), Nepal and Bhutan (Gangulee 1978-1980, Gupta et al. 2016). We here report *P. aurea* from Eastern Ghats which is an addition to the moss flora already known from other regions of South India.

146

The genus Brachymenium Schwägr. is represented by 25 species (Chopra 1975) in India while Gangulee (1974-1978) described only 13 species from eastern India and adjacent regions. Later, Lal (2005) listed 14 species from India.Out of these 3 are known from eastern Himalaya, western Himalaya and South India, 2 from eastern Himalaya and South India, 1 from Central India and eastern Himalaya, 3 from eastern Himalaya and are endemic, 3 from eastern Himalaya, 1 from Central India and 1 from the Gangetic Plains. Most recently Daniels in 2010 provided a checklist of Bryophytes in which he listed 11 species of Brachymenium while Dandotiya et al. (2011) documented 24 species in their checklist. The species Brachymenium sikkimense Renauld & Cardot was earlier reported from Darjeeling and stated to be endemic to this region (Gangulee 1974-1978). This species has also been reported from Central India by Gupta et al. (2016). In the present study, we observed this species within the Eastern Ghats (South India).

The genus *Dicranodontium* Bruch & Schimp. has been reported in India by several workers in the past. Gangulee (1969-1972) described 12 species of *Dicranodontium* from eastern India and adjacent regions. Frahm (1997) recognized 7 species of *Dicranodontium*, however, earlier Chopra (1975) and Lal (2005) recognised 12 species in India. Amongst these 12 species, 1 each from eastern Himalaya, western Himalaya and South India, 3 from eastern Himalaya and western Himalaya, 1 from South India, 6 from eastern Himalaya, 1 from eastern Himalaya are considered endemic. Daniels (2010) listed 2 species of *Dicranodontium* from Tamil Nadu, while Dandotiya et al (2011) documented 14 species of *Dicranodontium*. The taxon *Dicranodontium*

didymodon (Griff.) Paris has also been reported earlier from the Khasi Hills, however, the present study has revealed its occurrence in South India as well, thereby increasing its geographical extent within India.

MATERIAL AND METHODS

Plant specimens were collected from Javadi Hills, Kolli Hills, Rose Garden, Sirumalai Hills, Yercaud of Tamil Nadu and Araku Valley, Borra Caves, Katiki waterfalls, Sunkarimetta areas (Fig. 1) of Andhra Pradesh, Eastern Ghats, South India. The collected specimens are housed in Bryophyte Herbarium, National Botanical Research Institute, Lucknow (LWG), Uttar Pradesh, India.

TAXONOMIC OBSERVATIONS

1. Platygyriella aurea (Schwägr.) Buck, Brittonia, 36(1): 86-88 (1984)

(Text-Figure 1: 1-25)

Plants are yellowish green, prostrate, 1 cm long. branching short-erect (about 2mm wide). Leaves erectopatent, closely arranged, concave, ovate lanceolate, leaf apex narrow, margin entire, 1-1.6mm long and 0.30-0.80 mm broad; costa short, double; leaf cells linear, lamina cells papillate, ±38 x 7.6µm at apex, marginal cells measuring 38-57 x 5.7µm, 49.4-53.2 x 3.8-5.7µm at middle, 38-91.2 x 7.6µm at base; alar cells differentiated with rectangular cells. Perichaetial leaves oblong-ovate, margin denticulate; capsule brown coloured, ovate - cylindrical, 1.2mm long and 0.5mm broad; seta red coloured about 6mm long; peristome with 16 exostome teeth having papillosity at apex; spores yellow, 19µm in size.

Habitat: Epiphytic, growing on stem bark.

Specimens examined: India, South India, Eastern Ghats, Tamil Nadu, Salem, 6 kms away from Yercaud, alt ca. 1177m, Epiphytic, 13.04.2014, leg. A. K. Asthana & Party, 254938A, 254945B (LWG).

Distribution: India: Central India (Amarkantak, Gujarat, PBR), eastern Himalaya (Darjeeling, Khasi Hills, Sikkim), South India (Salem), western Himalaya (Dharamsala, Ranikhet); Bhutan, Nepal. (Gupta et al. 2016, Gangulee 1978-1980).

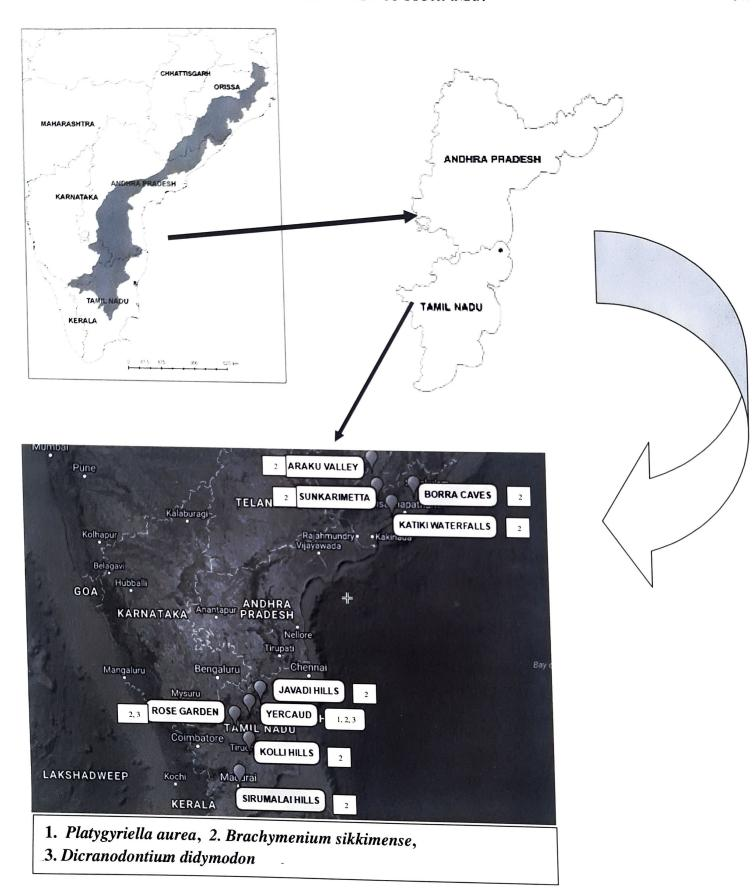
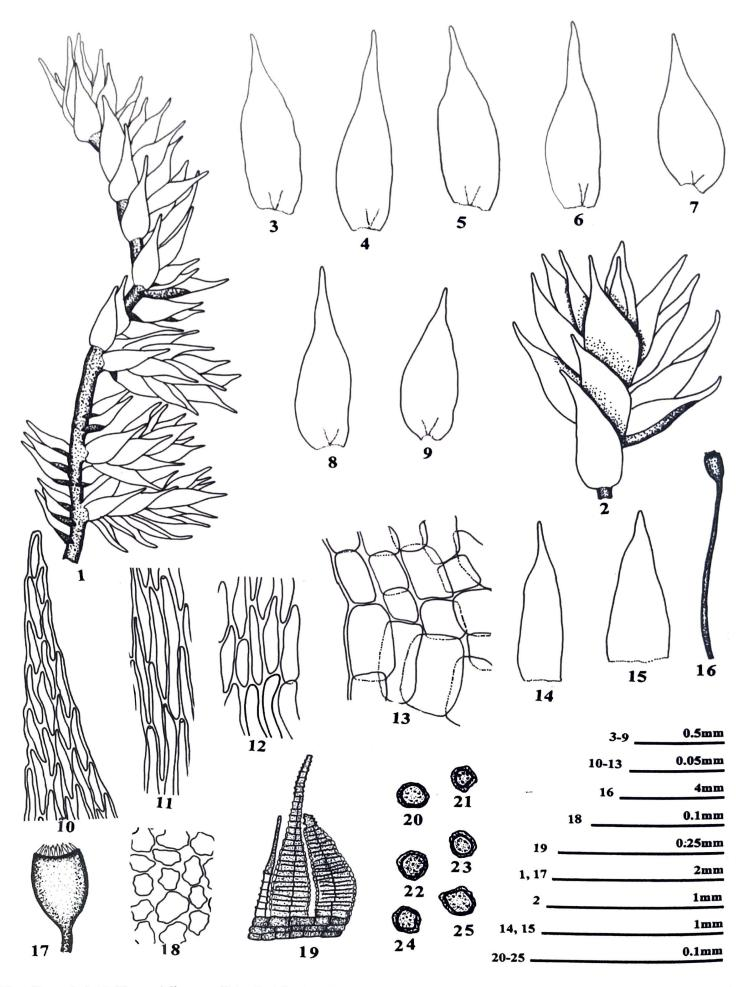


Fig. 1. Map of the Study area.



Text-Figure 1: 1-25. *Platygyriella aurea* (Schwägr.) Buck1. Habit of plant; 2. Arrangement of Leaves on stem; 3-9. Leaves; 10. Apical cells of leaf; 11. Median cells of leaf; 12. Basal cells of leaf; 13. Alar cells of leaf; 14,15. Perichaetial leaves; 16,17. Capsule; 18. Exothecial cells; 19. Peristome teeth; 20-25. Spores. 254938A (LWG)




PLATE 1
View of the collection sites, Eastern Ghats, India.

2. Brachymenium sikkimense Renauld & Cardot, Bull. Soc. R. Bot. Belg., 38(1): 12 (1900) (Text-Figure 2: 1-8)

Plants sterile, brown, stem erect, 8mm long and 1mm wide with numerous rhizoids at base. Leaves in several rows, appressed, lower leaves smaller and distantly placed, ovate-lanceolate, ± 1 mm long and 0.30-0.50mm wide; leaf cells rhomboidal at apex 30.4x 7.6µm, median cells rhomboidal 38 x 11.4µm, basal cells of leaf rectangular 30.4 x 19µm, one row of rectangular cells forming the border; costa prominent and excurrent in an arista of 0.10mm; numerous gemmae of clavate shaped measuring 144.4-209 x 83.6-152µm in leaf axils.

Habitat: Epiphytic, on rock, soil, soil covered rock, commonly epiphytic, rarely or sometimes on rock or soil.

Specimens examined: India: South India, Eastern Ghats, Tamil Nadu, Salem, 6 kms away from Yercaud, alt ca.1177m, on soil covered rock, 13.04.2014, leg. A. K. Asthana & Party 254939B (LWG); epiphytic, 13.04.2014, leg A. K. Asthana & Party, 254945G (LWG); Yercaud, Rose Garden, alt. ca. 1419m, epiphytic, 13.04.2014, leg. A. K. Asthana & Party, 254991C (LWG); Namakkal, Kolli Hills, alt. ca. 1205m, on rocks, 14.04.2014, leg A. K. Asthana & Party, 256105B (LWG); Tiruvannamalai, Javadi Hills, alt ca. 921m, on soil covered rock, 17.04.2014, leg. A. K. Asthana & Party 257202B (LWG); Dindigul, Sirumalai Hills, alt ca. 1040m, on soil, 18.04.2014, leg. A. K. Asthana & Party, 257222 (LWG); Andhra Pradesh, Visakhapatnam, Araku Valley, Borra Caves, alt ca. 906m, on rocks, 16.03.2015, leg. A. K. Asthana & Party, 258389C (LWG); Sunkarimetta, alt ca. 1154m, on stony walls, 16.03.2015, leg. A. K. Asthana & Party, 258329 (LWG); Katiki waterfalls, alt ca. 887m, on rocks, 17.03.2015, leg. A.K. Asthana & Party, 300051 (LWG).

Distribution: India: Central India (Gujarat), eastern Himalaya (Darjeeling), South India (Dindigul, Namakkal, Salem, Tiruvannamalai, Visakhapatnam), western Himalaya (Uttarakhand). (Gupta et al. 2016, Gangulee 1974-1978).

3. *Dicranodontium didymodon* (Griff.) Paris, Index Bryol., 338 (1896) (Text-Figure 3: 1-8)

Plants sterile, small, 4-4.5mm long, green to reddish brown incolour with numerous rhizoids present at the base of stem. Leaves lanceolate with slightly broad base, falcate, green in colour, denticulate only at tip, 1.82-2.31mm long and 0.21mm-0.28mm broad at sheathing base; costa excurrent, covering ½ or more of the leaf width at base and then tapering to whole subula; border of 2 to 3 rows of narrow rectangular, linear elongated cells starts from the broader region of the leaf base, characteristic of this species; cells at the base of costa aretinted, alar cells present at base of the leaf arethin walled, lax and hyaline 45 x 15μm, middle cells of the leaf are linear, elongated and rectangular 67.5-71.25 x 11.25μm, apical cells of leaf are narrow elongated 33.75 x 7.5μm. Sporophyte not seen.

Specimen examined: India, South India, Eastern Ghats, Tamil Nadu, Salem, Yercaud, Rose Garden, alt ca. 1412m, epiphytic, 13.04.2014, leg A. K. Asthana & Party 254988C (LWG).

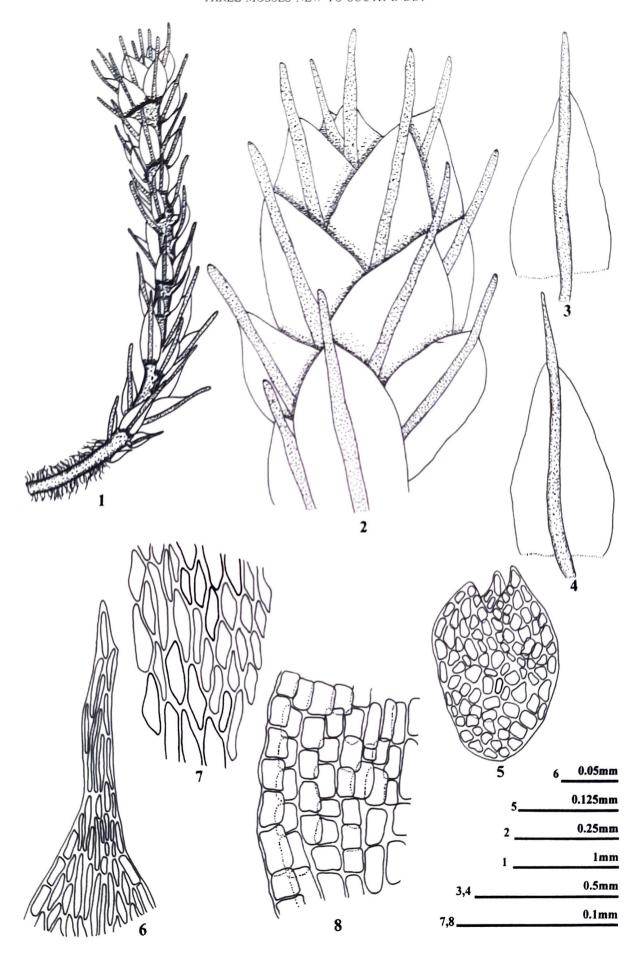
Habitat: Epiphytic, growing on stem bark.

Distribution: India: eastern Himalaya (Darjeeling, Khasi Hills, Naga Hills, Sikkim), South India (Salem); Bhutan, Burma, China (Yunnan), Nepal, Thailand, Vietnam. (Frahm 1997, Gangulee 1969-1972).

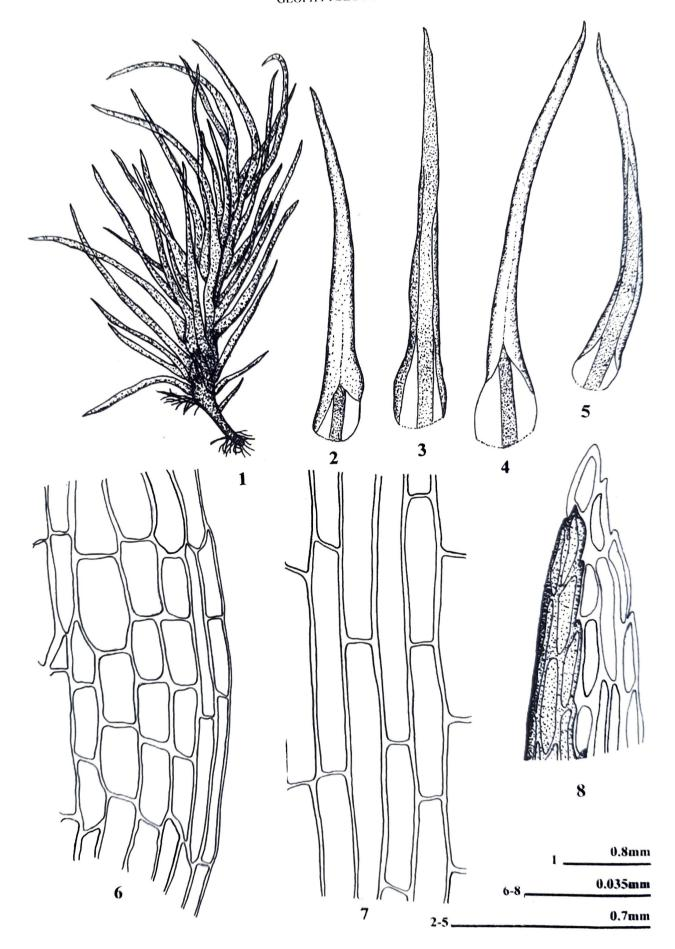
DISCUSSION

Genus *Platygyriella* is characterized by the densely arranged leaves having laminal cells with papillate tips, margin entire, costa short double or none and alar cells conspicuously larger and distinct (Text Figure 1:3-10,13). The species is widely known and accepted as *Bryosedgwickia aurea* (Schwägr) M. Fleisch but it was suggested under older generic name *Platygyriella* by Buck (1984).

Brachymenium sikkimense is closely related to B. acuminatum (Harv.) in having smooth margin, excurrent costa, rhomboidal cells of apical region but former differs from the latter in having one row of narrow rectangular cells forming a border and presence of



Text-Figure 2: 1-8. Brachymenium sikkimense Renauld & Cardot 1. Habit of plant; 2. Arrangement of Leaves; 3-4. Leaves; 5. Gemmae; 6. Apical cells of leaf; 7. Median cells of leaf; 8. Basal cells of leaf. 254939B (LWG)



Text-Figure 3: 1-8. Dicranodontium didymodon (Griff.) Paris. 1. Habit of plant; 2-5. Leaves; 6. Basal cells of leaf; 7. Median cells of leaf; 8. Apical cells of leaf. 254988C (LWG)

clavategemmae in their leaf axils (Text-Figure 2: 3-6) which was also illustrated by Gangulee (1974-1978).

In having denticulate tip and 2-3 rows of narrow elongated hyaline border cells arising from the basal broader region of the leaf (Text-Figure 3: 6, 8), the taxon *Dicranodontium didymodon* has been identified as *Dicranodontium decipiens* (Mitt.) Mitt. ex Broth. according to Gangulee (1969-1972). However, Frahm (1997) synonymised this species under *Dicranodontium didymodon* (Text-Figure 3: 1-8).

ACKNOWLEDGMENTS

Authors are thankful to the Director, CSIR-National Botanical Research Institute, Lucknow for encouragement and providing the facilities. We also thank Ministry of Environment, Forests & Climate Change, New Delhi for financial assistance.

REFERENCES

- Alam A., Behera K.K., Vats S. & Iqbal M. 2013. A preliminary study on Bryodiversity of Simlipal Biosphere Reserve (Odisha), India. Archives for Bryology 157: 1-9.
- Aziz M.N. & Vohra J.N. 2008. Pottiaceae (Musci) of India. Bishen Singh Mahendra Pal Singh. Dehradun, India.
- Buck W.R.1984. *Bryosedgwickia*, a new synonym of *Platygyriella* (Hypnaceae). Brittonia 36(1):86-88.
- Chopra R.S. 1975. Taxonomy of Indian Mosses.CSIR publication, New Delhi.
- Dandotiya D., Govindapyari H., Suman S. & Uniyal P.L. 2011. Checklist of Bryophytes of India. Archives for Bryology 88: 1-126.
- Daniels A.E.D. 2010. Checklist of the bryophytes of Tamil Nadu, India. Archives for Bryology 65: 1-117.
- Daniels A.E.D. & Daniel P. 2013. The Bryoflora of the Southernmost Western Ghats, India. Bishen Singh Mahendra Pal Singh. Dehradun, India.
- Dhabade G.T. 1998. Mosses of Khandala & Mahabaleshwar in Western Ghats (India). Thane, India.
- Frahm J.P. 1997. A taxonomic revision of *Dicranodontium* (Musci). Ann. Bot. Fennici. 34: 179-204.
- Frahm J.P., Schwarz U. & Nair M.C. 2013. A checklist of the mosses of Karnataka, India. Archives for Bryology 158: 1-15.

- Gangulee H.C. 1969-1972. Mosses of Eastern India & Adjacent regions. Vol 1: 1-830 Books and Allied (P) Ltd., Kolkata, India.
- Gangulee H.C. 1974-1978. Mosses of Eastern India & Adjacent regions. Vol 2: 831-1546. Books and Allied (P) Ltd., Kolkata, India.
- Gangulee H.C. 1978-1980. Mosses of Eastern India & Adjacent regions. Vol 3: 1547-2145. Books and Allied (P) Ltd., Kolkata, India.
- Gupta R., Nath V. & Asthana A.K. 2016. Genus *Brachymenium* at PWLS (M. P.) India. Tropical Plant Research 3(2): 283-288.
- Kumar GV. & Krishnamurthy K.V. 2007. Moss Flora of Shervaroy Hills of Eastern Ghats (South India). In Nath V. & Asthana A. K. (eds.), Current Trends in Bryology, 227-243. Bishen Singh Mahendra Pal Singh. Dehradun, India.
- Lal J. 2005. A Checklist of Indian Mosses. Bishen Singh Mahendra Pal Singh. Dehradun, India.
- Mishra M., Dash P.K., Alam A., Sahoo S. & Das R. 2016. Current status of diversity and distribution of Bryophytes of Odisha. Plant Science Today 3(2): 186-194.
- Nair M.C., Rajesh K.P. & Madhusoodanan P.V. 2005. Bryophytes of Wayanad in Western Ghats. Malabar Natural History Society (MNHS). Kerala, India.
- Nair M.C., Rajesh K.P. & Madhusoodanan P.V. 2008. Checklist of the Bryophytes of Kerala, India. Tropical Bryology Research Reports 7: 1-24.
- Nair M.C., Rajesh K.P. & Madhusoodanan P.V. 2009. Contribution to the bryophyte flora of India: the Aralam Wildlife Sanctuary in the Western Ghats. Archives for Bryology 42: 1-12.
- Nair M.C., Rajesh K.P., Jitha S., Reshma P.K. & Kumar R.P. 2011. Bryophyte diversity of Kakkavayal Reserve Forest in the Western Ghats of India. Archives for Bryology108: 1-7.
- Rani S.S., Sowghandhika M., Nagesh K.S., Susheela B. & Pullaiah T. 2014. Bryophytes of Andhra Pradesh. Bishen Singh Mahendra Pal Singh. Dehradun, India.
- Sahaya S.S., Kavitha R. & Kumar S.S. 2013a. Bryophytes in India The current status. International Journal of Research in Engineering and Biosciences 1(4): 23-31.
- Sahaya S.S., Thamizharasi T., Palani R., Vijayakanth P. & Vimla A. 2013b. Checklist of Mosses (Bryopsida) of the Kalrayan Hills in the Eastern Ghats of Tamil Nadu, India. International Journal of Research in Engineering and Bioscience 2(1): 28-33.
- Sahu V. & Asthana A.K. 2016. Mosses of Govind Wild Life Sanctuary, Uttarakhand, Western Himalayas, India. Geophytology 46(2): 147-155.
- Subramanian D. 2008. Mosses of Tamil Nadu. Bishen Singh Mahendra Pal Singh. Dehradun, India.
- Uwe S. 2013. An updated Checklist of Bryophytes of Karnataka, India. Archives for Bryology 181: 1-42.