Occurrence of a conifer wood in the desert of Rajasthan and its climatic significance

J.S. Guleria and Anumeha Shukla

Birbal Sahni Institute of Palaeobotany, 53 University Road, Lucknow-226007, India Email: guleriajs@yahoo.com

Guleria JS & Shukla A, 2008. Occurrence of a conifer wood in the desert of Rajasthan and its climatic significance Geophytology 37 : 81-85.

In the present communication a gymnospermous fossil wood resembling extant wood of the genus *Podocarpus* L' Herit.ex Pers. has been described for the first time from the Early Cretaceous sediments of the Habur village, situated about 45 km north-west of Jaisalmer in the desert of Rajasthan. The presence of growth-rings, wide early wood and a very narrow late wood indicates mild seasonality and prevalence of favorable climatic conditions for good growth of woody vegetation in the area around 130-120 my back in contrast to xeric and desertic conditions prevailing in the area today.

Key-words-Podocarpoxylon, Gymnosperm, Pariwar Formation (Early Cretaceous), Habur, Jaisalmer, Rajasthan, India.

INTRODUCTION

THE arid part of Rajasthan west of Aravalli hills is called the Thar desert and is largely covered by sandy tract and often punctured by isolated barren rocky exposures. During a field excursion in December 2007, the authors collected a dark coloured ferruginous fossil wood piece from sediments of the Pariwar Formation exposed infront of the Habur village (27º10':70º33'), situated about 45 km north-west of Jaisalmer in Rajasthan (see Fig. 1A). The plant fossils in the Pariwar Formation were first reported by Das Gupta et al. (1975). Subsequently Maheshwari and Singh (1976), Bose et al. (1982), described a number of megafossil impressions preserved in ochre-yellow argillaceons shale and buff coloured siltstone. The known megafossils belong to different groups namely, Filicales (Gleichenia sp., Phlebopteris sp.), Pteridosperms (Pachypteris haburensis, Pachypteris sp.), Cycadales (Taeniopteris spp.), Bennettitales (Pterophyllum sp., Ptilophyllum acutifolium, and Otozamites imbricatus), Ginkgoales (Ginkgo) and Coniferales. The conifers are. represented by four taxa, namely Araucarites, Coniferocaulon, Elatocladus and Pagiophyllum. Of these, Araucarites and Pagiophyllum spp. belong to family Araucariaceae and Elatocladus spp. represent family Podocarpaceae. Based on study of the plant megafossils Maheshwari and Singh (1976, pp 116,122) opined that the age of Pariwar Formation may be older than Lower Cretaceous and may be Upper Jurassic. On the other hand, Das Gupta (1975, 1977), Lukose (1977), Pareek (1984) and Singh (1999) considered the age of Pariwar Formation as Lower Cretaceous (Neocomian) on the basis of stratigraphic correlation and fossil evidence provided by forams and ostracodes. The beds of Pariwar Formation are largely horizontal with very low dips, up to 2º (Pareek, 1984) and the formation represents the oldest Cretaceous sediments in the area. The outcrop thickness is about 350m and consists of thick continental and deltaic sequence of ferruginous

sandstone with intercalations of shale beds. The lithological sequence as given by Das Gupta (1975) and Singh (1999) is shown in Fig 1B.

A perusal of the literature shows that no fossil wood has been described from the Lower Cretaceous sediments of Jaisalmer so far (Bose *et al.* 1982, Chandra & Tewari 1991, Maheshwari & Singh 1976, Rajanikanth & Tewari, 2004). However, older (Jurassic) gymnospermous fossil woods have been described by Sharma and Tripathi (2000) without assigning them to any family and a few Late Tertiary woods have also been reported by Guleria (1984, 1986) from this area. Thus from the Early Cretaceous sediments of Jaisalmer area a petrified wood is being described for the first time, whose occurrence was reported recently in an International Workshop on Climate Change (Guleria & Shukla, 2008).

SYSTEMATIC DISCRIPTION

Family-Podocarpaceae Genus-Podocarpoxylon Gothan, 1905 Podocarpoxylon haburensis sp. nov.

(Pl. 1, Figs 1-9)

The species is based on a single piece of permineralized secondary wood measuring 25 cm in length and 10 cm in diameter. It is dark reddish to black in colour, ferruginous in nature and shows workable preservation.

Growth-rings present but not conspicuous, transition from early wood to late wood abrupt (Pl.1, figs 1-2), wall thickness of tracheids hardly changes from early wood to late wood. Tracheides of early wood zone quite wide, occupying greater portion of wood, consisting of 50-60 tracheidal cells, tracheid cells thin-walled, polygonal, with wide lumen, tangential diameter 19-34µm, radial diameter 18-34µm. Late wood forming a narrow band of 2-4 thick-walled cells, tangential diameter 6-11µm, radial diameter 3.5-11 µm, cells

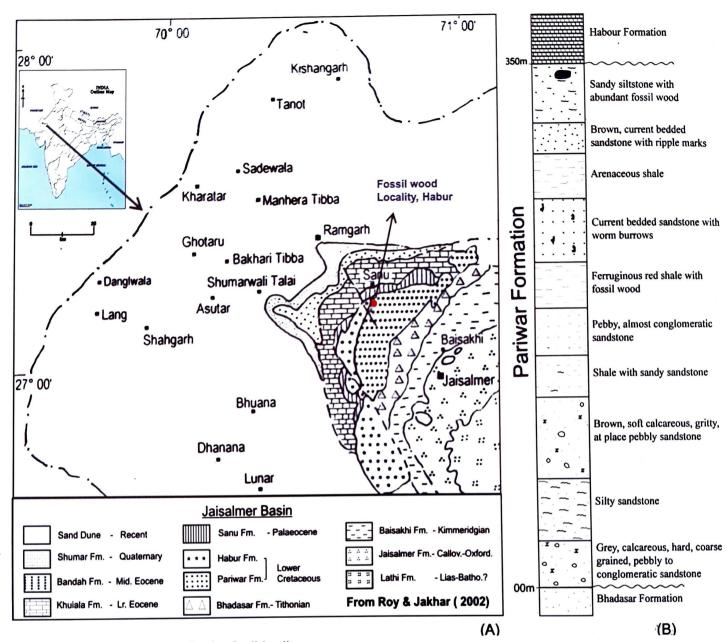


Fig 1(A)- Geological map of the area showing fossil locality

Fig 1(B)- Lithological succession of the Pariwar Formation showing occurrence of the fossil wood

flattened to elliptical, filled with dark contents, 400-550 tracheids per sq cm. (Pl.1, Figs 1-2), helical thickenings absent in tracheids (Pl.1 Figs 3-6) Resin canals absent. Parenchyma present, rarely seen, cells show normal transverse end walls in tangential section. Xylem rays fine, uniseriate, homocellular, 3-10 cells or 34-157/180µm in height (Pl.1, Figs 3-4). Tracheidal pitting abietinean (Philippe & Bamford, 2008) seen on radial walls of tracheids mostly in one row, rarely in two, in the later case opposite or sub opposite due to lateral compression; mostly solitary, sometime contiguous, oval, circular, simple and bordered (Pl.1, Figs 7-9), 7-35µm in radial diameter and 638µm in tangential diameter. Cross-field pits not seen due to poor preservation.

The anatomical structures depicted by the fossil indicate that it is a coniferous wood as it primarily consists of tracheids, rays and infrequent parenchyma cells. During Mesozoic time, conifers in India were mainly represented by two families, viz., Araucariaceae and Podocarpaceae (Bose & Maheshwari, 1974). However, the absence of araucarian tracheidal pits (Philippe & Bamford, 2008) in the fossil rules out the possibility of the wood belonging to family Araucariaceae. Obviously, the fossil


PLATE-1

- Tangential longitudinal sections showing short, uniseriate xylem rays. (B.S.I.P. Museum Slide No. 39549- 2, 3). 6.7.
- Xylem rays in radial longitudinal sections. (B.S.I.P. Museum Slide No. 39549- 4, 5).

^{1.2.} Cross-sections showing nature and distribution of tracheids, xylem rays and growth rings. (B.S.I.P. Museum Slide No. 39549-1). 3.

Enlarged cross-section showing narrow late wood cells and broad early wood cells. (B.S.I.P. Museum Slide No. 39549-1) 4,5.

^{8,10.} Radial longitudinal section showing, simple, circular, bordered tracheidal pits. (B.S.I.P. Museum Slide No. 39549-5, 4).



GEOPHYTOLOGY

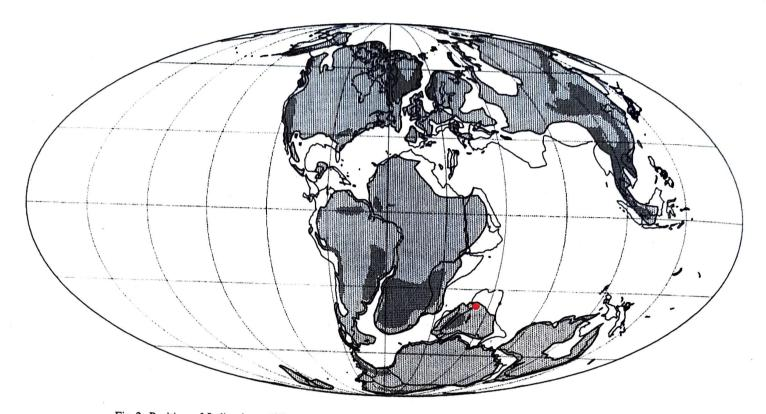


Fig 2. Position of India about 130 my ago (Smith et al., 1994) showing location of Jaisalmer area (red dot).

shows affinities with the wood of family Podocarpaceae particularly the genus *Podocarpus* L'Herit.ex Pers. (Greguss, 1955, 1972, Marguerier & Woltz 1977; IAWA Committee *et al.*, 2004). The xylotomical characters exhibited by the wood shows its best resemblance with *Podocarpoxylon* Gothan, hence the fossil is assigned to it.

There are four species of Podocarpoxylon, known so far from the Lower Cretaceous of India. Two of them, Podocarpoxylon indicum Bharadwaj (1953), and P. rajmahalense Jain (1965), are described from the Rajmahal Hills of Bihar (now Jharkhand) and the remaining two P. tirumangalense Suryanaryana (1953), from Sriperumbudur and P. parthasarathyi Sahni (1931; Manik & Srivastava, 1991), from Sriperumbudur and Gangapur in South India. The absence of axial parenchyma in all the above species differentiates them from the present fossil. Further, Pindicum differs in having short rays (1-5 cells) with tapering end cells and uniseriate tracheidal pits compared to relatively bigger rays (3-10 cells) and occurrence of tracheidal pits in 1-2 rows in the present fossil. Likewise occurrence of frequent biseriate rays in P. tirumangalense and relatively taller rays (up to 20 cells or 550µm) in P. parthasarathyi as compared to occurrence of uniseriate and shorter rays (3-10 cells or 150µm) in the present fossil separate these two species from it. Podocarpoxylon rajmahalense, although shows general resemblance with the present fossil, yet it differs in the absence of parenchyma. Thus the present fossil wood is different from all the above species of Podocarpoxylon, so a new specific name, Podocarpoxylon haburensis sp. nov., is assigned to it. The specific name is after the name of fossil locality Habur in Rajasthan.

Diagnosis

Podocarpoxylon haburensis sp. nov.

Growth rings present. Resin canals absent. Paranchyma present, scanty. Tracheidal pits abietinean, mostly in one row, rarely in two, oval, circular, when in two rows opposite to sub-opposite, solitary, sometime contiguous, simple and bordered. Xylem rays fine, uniseriate, 3-10 or 34-180 μ m cells in height. Cross-field pits not seen.

Repository: B.S.I.P., Museum.

Holotype: BSIP Museum No. 39549.

Locality: Habur, about 45 km NW of Jaisalmer, Rajasthan.

Horizon: Pariwar Formation.

Age: Lower Cretaceous (Neocomian).

DISCUSSION

The occurrence of growth rings has been considered as one of the important climate signalling features in woods (Fritts, HC, 1976; Hughes *et al.*, 1982) and the feature in fossil conifer woods has been successfully used to infer seasonality and palaeoclimate (Creber & Chaloner, 1985; Francis, 1986; Spicer & Parrish, 1990; Yadav & Bhattacharyya, 1994; Rajanikanth & Tewari, 2004). Thus the presence of growth rings, broad early wood and very narrow (2-4 cells wide) late wood indicates mild seasonality at the time of occurrence of the fossil as is observed in any present day sub-tropical coastal region.

This view is further substantiated keeping in view the palaeoposition of India during Lower Cretaceous time (about 130-120 my ago). At that time India was situated 30°S of equator (see Fig. 2) and the geological and palaeontological evidence

indicate that the Jaisalmer area was largely surrounded by sea (Smith et al., 1994; Singh, 1996, 1999). Obviously the area must have witnessed subtropical (summer hot with cool winter, MAT 17°C to 24°C) coastal climate with good amount of rainfall. It is important to mention here that Mesozoic was the period when conifer belonging to Podocarpaceae and Araucariaceae dominated the Indian landscape (Bose & Maheshwari, 1974). Thus the occurrence of plant genera belonging to Filicales, Pteridosperms, Cycadales, Bennettitales, Ginkgoales and Coniferales (see p.1) with leaves more than 25 cm long together with the present wood indicate the existence of conducive climatic conditions for good growth of plants. Obviously the area must have been covered by thick forest comprised of all these elements and many more in contrast to the present xeric vegetation and desertic conditions. Such podocarpaceous woods have also been reported from various Lower Cretaceous horizons of Andhra Pradesh, Tamil Nadu and Raimahal in Jharkhand (formerly Bihar) indicating that the family Podocarpaceae was well represented and widely distributed in the peninsular India in the past, and today the family is represented by a single genus *Podocarpus* L'Herit.ex Pers. It consists of evergreen trees and shrubs and is represented by two species, viz., Podocarpus neriifolius D.Don and P. wallichianus C. Presl. The former is an inhabitant of evergreen climax forests of eastern Himalaya and is found up to 900m in Sikkim, Arunachal Pradesh, Khasi Hills (Meghalaya) and the Andamans whereas the latter is the only naturally occurring conifer in South India and found in Western Ghats from the Nilgiris southwards, Assam and Great Nicobar Island usually at altitude of 900-1500 m (Sahni 1990, pp. 48-51).

Thus the occurrence of podocarpaceous wood in Early Cretaceous sediments of Rajasthan shows that drastic climatic changes have taken place in the Jaisalmer area since the time of deposition of the wood.

ACKNOWLEDGEMENTS

The authors are thankful to Dr. N.C. Mehrotra, Director, Birbal Sahni Institute of Palaeobotany for providing necessary facilities to carry out this work.

REFERENCES

- Bharadwaj DC, 1953. Jurassic woods from the Rajmahal Hills, Bihar. Palaeobotanist 2:59-70.
- Bose MN, Kumaran KPN & Banerji J,1982. Pachypteris haburensis n.sp. and other plant fossils from the Pariwar Formation. Palaeobotanist **30**(1):1-11.
- Bose MN & Maheshwari HK, 1974. Mesozoic Conifers. In : Surange KR, Lakhanpal RN & Bharadwaj DC (Eds) Aspects and Apprasial of Indian Palaeobotany : 212-223 BSIP, Lucknow.
- Chandra S & Tewari R, 1991. A Catalogue of Fossil Plants from India. Part 2. Palaeozoic and Mesozoic Megafossils: 1-81, BSIP, Lucknow.
- Creber GT & Chaloner WG, 1985. Tree growth in Mesozoic and early Tertiary and the reconstruction of palaeoclimates. *Palaeogeography*. *Palaeoclimatology*, *Palaeoecology* **52**:35-60.
- Das Gupta SK, 1975. A revision of the Mesozoic-Tertiary stratigraphy of the Jaisalmer Basin, Rajasthan. Indian J. Earth Sci. 2(1):77-99.
- Das Gupta SK, 1977. The stratigraphy of West Rajasthan Shelf. Proc. IV Colloq. Indian micropalaento. & Strati. 1974-75, Dehradun: 219-233.

- Das Gupta SK, Dhar CL, Singh NP & Mehta VK, 1975. A note on the occurrence of plant fossils in the Pariwar Formation, Jaisalmer District, Rajasthan. Sci. & Cult. 41(5):234-237.
- Francis JE, 1986. Growth rings in Cretaceous and Tertiary woods from Antarctica and their palaeoclimatic implications. *Palaeontology* 29: 665-684.
- Fritts HC, 1976. Tree Rings and Climate. Academic Press, London.
- Gothan W, 1905. Zur anatomie lebender und fossiler Gymnospermen -Holzer. Abh. preuss. geol. Landesanst 44:1-108.
- Greguss P, 1955. Identification of Living Gymnosperms on the Basis of Xylotomy. Budapest.
- Greguss P. 1972. Xylotomy of Living Conifers. Budapest.
- Guleria JS, 1984. Occurrence of anacardiaceous woods in the Tertiary of western India. *Palaeobotanist* 32:35-43.
- Guleria JS, 1986. Fossil woods from the Tertiary sediments near Jaisalmer, Rajasthan and their bearing on the age of Shumar Formation. *Spec. Indian geophytological Conf.* Pune (Abst).
- Guleria JS & Shukla A, 2008. Occurrence of a conifer wood in the desert of Rajasthan and its climatic significance. *Inernational Workshop* on Climate Change and its Impact on Flora in the South Asia Region. March 9-12, 2008. NBR1, Lucknow, Abst No. 24, p. 63 (Abst).
- Hughes MK, Kelly PM, Pilcher JR & La Mircher VC, 1982. Climate from Tree Rings. Cambridge University Press, Cambridge.
- IAWA Committee, Richter HG, Grosser D, Heinz I & Gasson PE (Eds) 2004. IAWA list of microscopic features for softwood identification. *IAWA J.* 25(1):1-70.
- Jain KP, 1965. A new species of *Mesembrioxylon M. rajmahalense* from the Rajmahal Hills, Bihar. *Palaeobotanist* 13:153-154.
- Lukose NG, 1977. Palynological evidence on climatic changes in Jaisalmer Basin, Rajasthan. *Desertification and its Control.* ICAR Chapter No.5: 31-41.
- Maheshwari HK & Singh NP, 1976. On some plant fossils from the Pariwar Formation, Jaisalmer Basin, Rajasthan. Palaeobotanist 23(2): 116-123.
- Manik SR & Srivastava SC, 1991. Conifer woods from new sites of Gangapur Formation, India. Acta Biologica, Szeged 37:45-55.
- Marguerier J & Woltz P, 1977. Anatomie comparee et systematique des Podocarpus malagaches. Adansonia 17:155-192.
- Pareek HS, 1984. Pre-Quaternary geology and mineral resources of northwestern Rajasthan. Mem. geol. Surv. India. 115:1-99.
- Philippe M & Bamford MK, 2008. A key to morphogenera used for Mesozoic conifer – like woods. *Rev. Palaeobot. Palynol.* 148: 184-207.
- Rajanikanth A & Tewari R, 2004. Environmental implications of Gondwana wood studies in India. *Palaeobotanist* 53:69-81.
- Roy AB & Jakhar SR, 2002. Geology of Rajasthan (Northwest India) Precambrian to Recent. Scientific Publishers (India), Jodhpur.
- Sahni B, 1931. Revisions of Indian fossil plants (b. Petrifactions). Mem. geol. Surv. India. Palaeontologia indica n. ser. 11:54-124.
- Sahni KC, 1990. Gymnosperms of India and Adjacent Countries. Bishan Singh Mahendra Pal Singh. Dehradun.
- Sharma BD & Tripathi RP, 2000. Petrified conifer woods from Lathi Formation (Jurassic), Rajasthan. *Geophytology* **30**:27-30.
- Singh NP, 1996. Mesozoic-Tertiary biostratigraphy and biogeochronological datum planes in Jaisalmer Basin, Rajasthan. In: Pandey J, Azmi RJ, Bhandari A and Dave A (Eds). Contr XV Indian Colloq. micropalaeont. & Strati., Dehradun:63-89.
- Singh NP, 1999. Relevance of laboratary studies in geological modelling and field geology. Jaisalmer field guide. IMD, ONGC, Dehradun: 1-25.
- Smith AG, Smith DG & Funnell BM, 1994. Atlas of Mesozoic and Cenozoic Coastlines. Cambridge University Press, Cambridge.
- Spicer R & Parrish JT, 1990. Latest Cretaceous woods of the Central North Slope, Alaska. *Palaeontology* 33:225-242.
- Suryanarayana K, 1953. Mesembrioxylon tirumangalense, a new species from the Sriperumbudur Group near Madras. J. Indian bot. Soc. 32: 159-164.
- Yadav RR & Bhattacharyya A, 1994. Growth ring features in Sahnioxylon from Rajmahal Hills and their climatic implications. Curr. Sci. 67: 739-740.